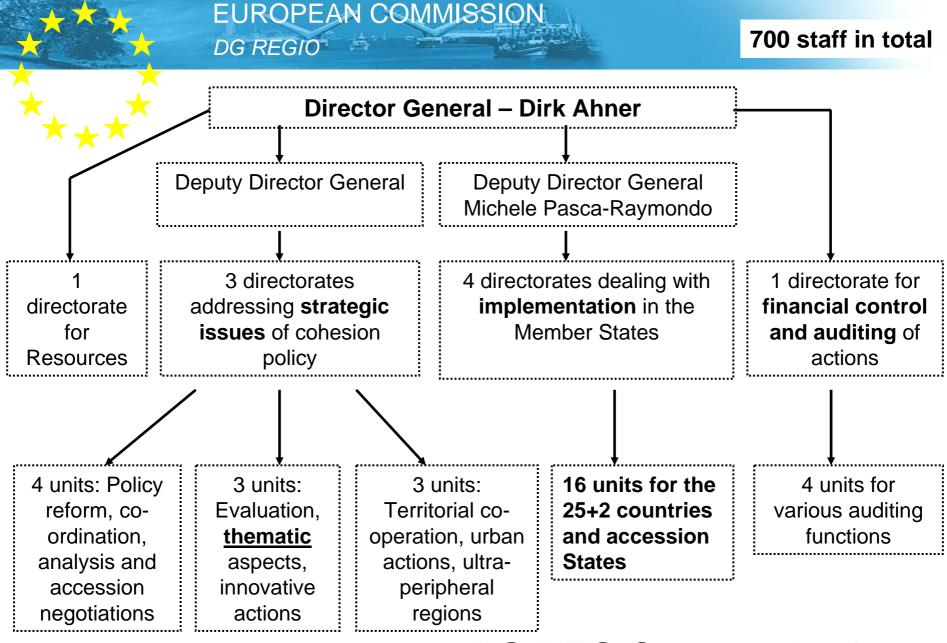




# Growth and Jobs: Challenges for **EU8+2**

John WALSH DG Regional Policy 21/6/2007



DG REGIO - organisation



## EUROPEAN COMMISSION DG REGIO

#### **Programming and follow-up**

Community's strategic guidelines on cohesion

proposed by the Commission, adpoted by the Council, assent by the European Parliament

2

#### **National Strategic Reference Framework**

proposed by the Member State in applying the partnership principle; reflects on the Union's orientations, lays down a national strategy and its programming; finally decided by the Commission

3

#### **Operational Programmes**

one programme by fund and Member State or region, description of priorities, management and financial sources; proposed by Member State or region; finally decided by the Commission

4

#### Programme management and project selection

by Member States and regions; "shared management" principle = concertation with the Commission

5

#### Strategic follow-up and annual debate

by the European Council in Spring, based on an annual report of the Commission and Member States



### **Optimal funding allocations?**

- Funding allocations how important are these?
- >... Compared to the content and quality of the strategies (and governance) ...
- ... coordination between strategies and programmes ...
- >...and the implementation challenges

## EUROPEAN COMMISSION DG REGIO

# Concentration of Cohesion policy budget of €347 billion

- Convergence regions (ex-Obj 1) covering 35% of EU population – almost 82% of budget (up from 72%)
- Competitiveness & Employment regions (ex-Obj 2+3) – <u>almost 15%</u>
- ➤ European Territorial co-operation (ex-Interreg) – 2.4%
  - Cross Border
  - Transnational
  - Interregional (ESPON, INTERACT, <u>IVC, URBACTII</u>)

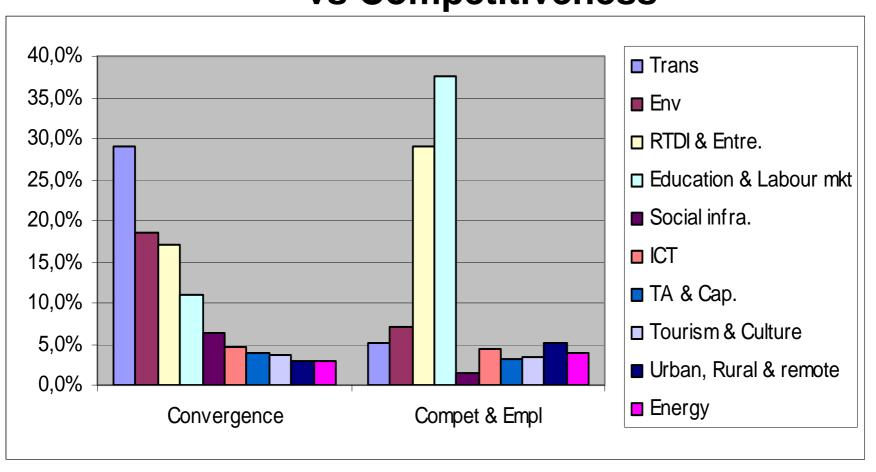


# EUROPEAN COMMISSION DG REGIO

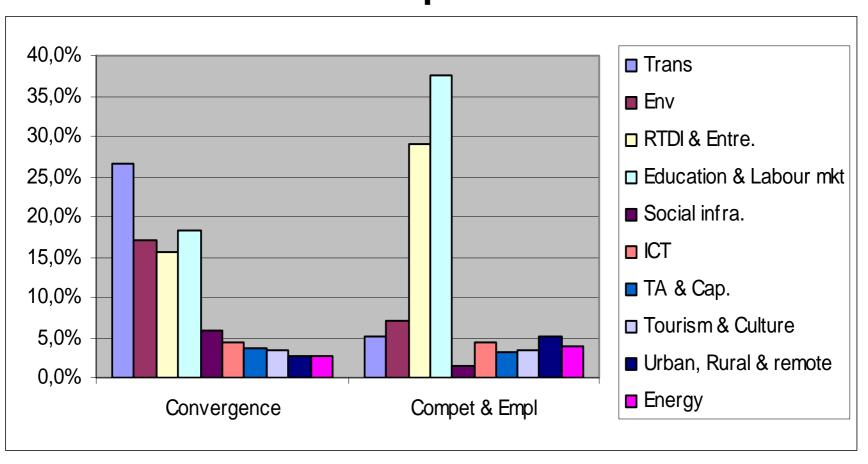
# Spending priorities by volume – Convergence vs Competitiveness

	Compet	
Convergence	& Empl	Multi Obj
70.607	2.277	554
45.332	3.220	426
41.485	13.067	4.525
26.609	16.880	28.714
15.469	662	822
11.506	1.960	1.067
9.434	1.409	2.061
9.144	1.565	158
7.430	2.314	179
6.974	1.719	66
243.988	45.073	38.573
	70.607 45.332 41.485 26.609 15.469 11.506 9.434 9.144 7.430 6.974	Convergence       & Empl         70.607       2.277         45.332       3.220         41.485       13.067         26.609       16.880         15.469       662         11.506       1.960         9.434       1.409         9.144       1.565         7.430       2.314         6.974       1.719

# Relative spending priorities – Convergence vs Competitiveness



# Relative spending priorities – Convergence vs competitiveness



## EUROPEAN COMMISSION DG REGIO

# Transport in OPs (2007-13) issues during informal and formal process

- Draft National OPs, regional OPs result from consultations and partnerships
- Justification of priorities and relative financial allocations (CSG, ex-ante evaluation / SWOT)
- Content of overall transport <u>strategy</u> and subsectoral strategies
  - spending balance on sub-sectors (public transport and other modes)
  - absorption capacity
  - Coordination and complementarity between OPs and funds
  - List of major projects indicative



## EUROPEAN COMMISSION DG REGIO

#### **Transport Investments**

Estimates from notified draft OPs show total transport plans ~ €74 bn (23.3% of Cohesion budget)

<u></u>		
Million €	TENT T	OTHER
Railways	17.011	4.030
Motorways	17.561	4.927
Multimodal transport	431	1.149
Inland waterways (regional and local)	567	191
National roads		7.068
Regional/local roads		8.979
Urban transport		1.449
Airports		1.827
Ports		2.865

# DG REGIO: Strategic transport evaluation recommendation (15 countries)

- > Coherent national strategy for network
- Address missing links stronger cross border coordination
- Stimulate sustainable transport => climate change
- Set socio-economic criteria to choose and prioritise (CBA)
- > Specific recommendations on
  - Priority transport axes by Member States
  - national delivery capacity

### Priorities for innovation policy and systems (REGIO Strategic evaluation)

- Diversity of regional potential => implies tailor-made approaches
- Long term planning
- Exploit ETC to create inter-regional innovation platforms
- Structuring infrastructure vs structuring behaviour

### Innovation – operational findings (1)

### > For enterprises

- Support for hiring and exchange of science & engineering staff
- Ensure RTD and innovation supports are available for a broader range of innovation activities
- Connect SMEs to knowledge providers linked to product renewal

### Innovation – operational findings (2)

- > For MS & regional bodies
  - Policy formulation: Improve coordination & invest in benchmarking, foresight & interregional cooperation
  - Policy design: adopt a phased approach
  - Policy bodies: rationalise and review intermediary networks
  - Cooperation culture: clear roles, analyse existing culture before deciding cluster measures



## EUROPEAN COMMISSION DG REGIO

### ICT priorities

- upgrade and complete telecommunication networks
- > contribution of ICT to innovation
- balanced with demand side and on providing an access to ICT for all.





#### Regions for economic change



Interregional cooperation + urban development network (adopted mid-2007)

= 375 m€

Four new aspects:

- 1. 30 Themes
- 2. Bridge to main programmes
  - 3. Communication
  - 4. Fast Track option FTO





- Call for proposal by secretariat 09/2007
- Submission of project applications
- Transmission of all project applications to Commission and Member States
- Commission proposes participation in some of the projects = fast track network
- Decision by Network Programme Monitoring Committee